





PROUDLY MAKING IN INDIA SINCE 1968

#VocalForLocal

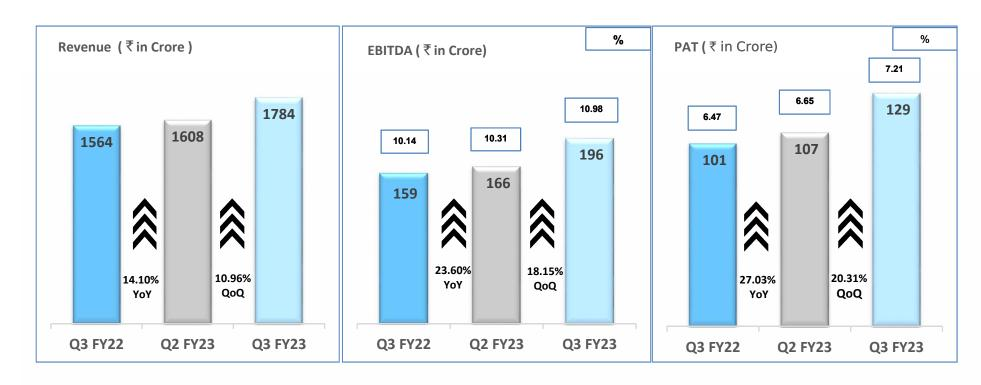
KEI Industries Limited

Q-3 FY 2023

Earnings Presentation January 23, 2023

Financial Performance Q-3 FY 23 Highlights



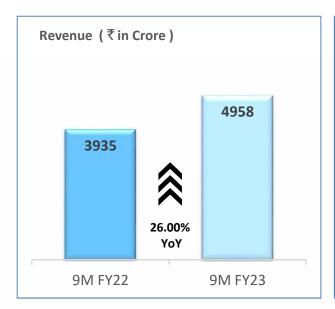


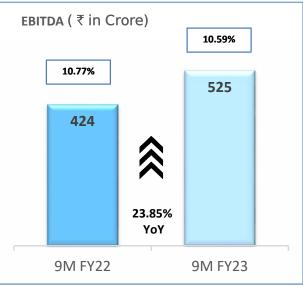
- Revenue improved by 14.10% YoY in this quarter.
- EBITDA margin in this quarter has improved to 10.98% as against 10.14% YoY.
- PAT margin in this quarter has improved to 7.21% as against 6.47% YoY.

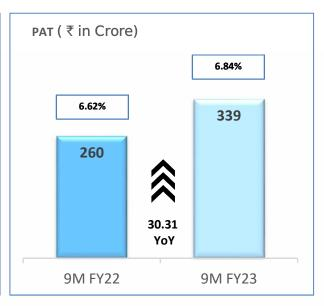


Financial Performance 9M FY 23 Highlights









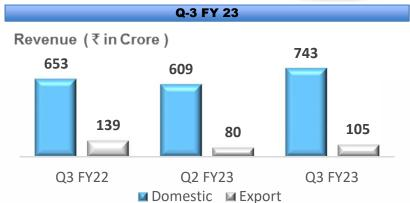
- Revenue improved by 26.00% YoY in 9M FY 23
- EBITDA margin in 9M FY 23 has declined to 10.59% as against 10.77% YoY.
- PAT margin in 9M FY 23 has improved to 6.84% as against 6.62% YoY.



Cable and Wires – Institutional



- Domestic Institutional Wire and cable sale is ₹ 642 Crore in 3rd quarter as against PY ₹ 469 Crore . Growth by 36.76%
- Domestic Institutional EHV cable sale stood at ₹ 101 crore in 3rd quarter as against PY ₹ 184 Crore.
- Domestic Institutional Wire and cable sale is ₹ 1678 Crore in 9M of FY 23 as against PY ₹ 1292 Crore . Growth by 29.90%
- Domestic Institutional EHV cable sale stood at ₹ 246 crore in 9M of FY 23 as against PY ₹ 366 Crore.
- Total Institutional Cable Sale including export contributed 47.53% in Q-3 FY 23 against 50.66% in Q-3 FY 22 and 46.43% in 9M of FY 23 against 49.40% in 9M of FY 22



Particulars	Q-3 FY 22	Q-2 FY 23	Q-3 FY 23
Total Institutional Sale including export	792	689	848

9M FY 23

Revenue (₹in Crore)



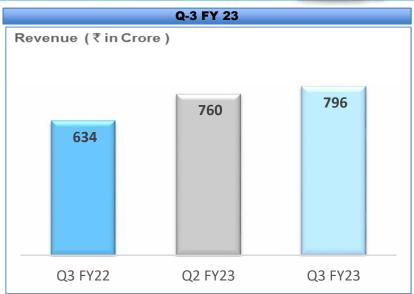
Particulars	9M FY 22	9M FY 23
Total Institutional Sale including export	1944	2302

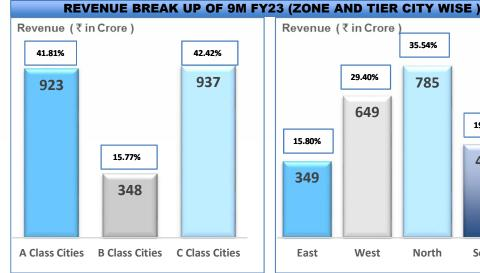


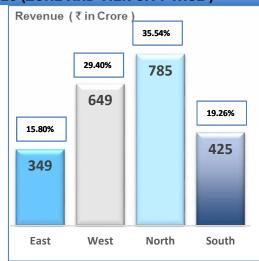
Cable and Wires – Dealer/Distribution

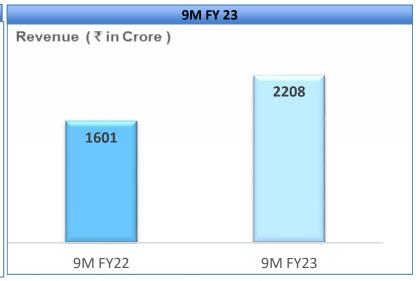


- Sales through Dealer/ Distribution market increased by approx. 25.55% YoY in Q-3 FY 23.
- Sales through Dealer/ Distribution contributed approx. 44.62% of overall sale in Q-3 FY 23 and 44.53% of overall sale in 9M of FY23.
- The total active working dealer of the company as on 31.12.2022 was approx. 1900 Nos.
- Sales through Dealer/ Distribution market increased by approx. 38% YoY in 9M of FY23.







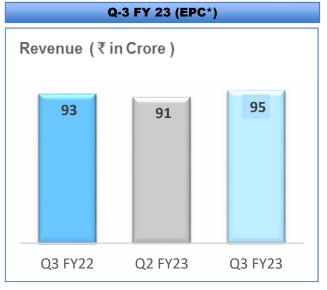


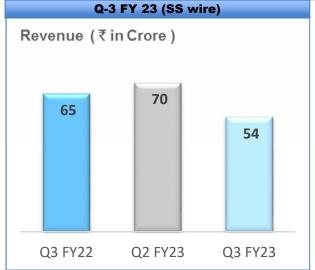


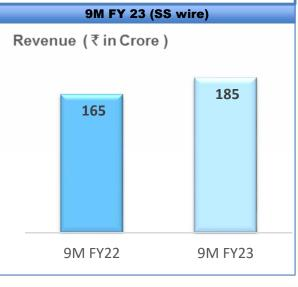
EPC Projects and SS Wire

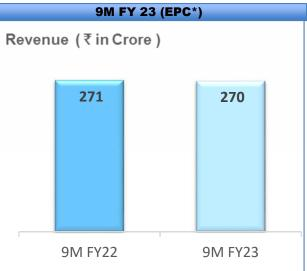


- During the 9M of FY23 EPC contribution reduced from 6.89% to 5.45%, which will reduce working capital requirement of the company.
- Export Sale of EPC is ₹ 15 Crore in Q-3 FY 23 and ₹ 64 crore in 9M of FY23.
- SS Wire sale Increased by approx. 12.12% YoY in 9M FY 23.
- Export Sale of SS Wire is ₹ 23 Crore in Q-3 FY 23 and ₹ 88 crore in 9M of FY23.







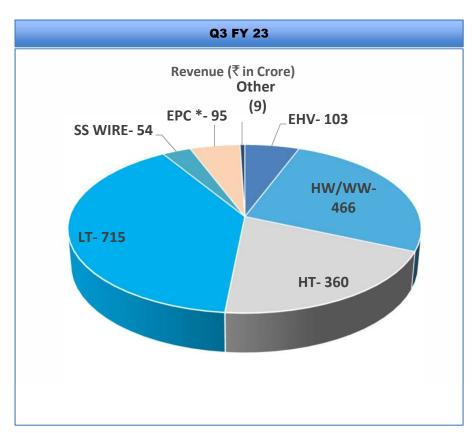


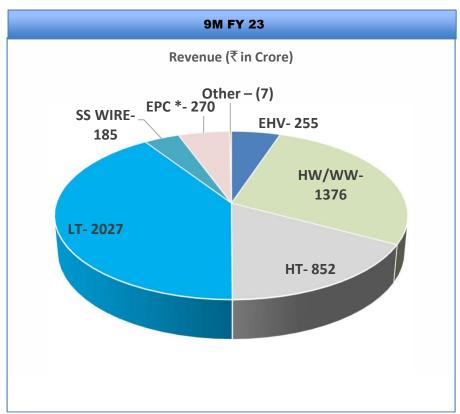
* EPC (Other than cable)



Breakup of Product and Revenue









^{*} EPC (Other than cable)

Other Information



PENDING ORDERS

Pending order is approx. ₹ 3,443 Crore.

FINANCIAL CHARGES

On standalone basis, financial charges of the company in Q3 FY23 was ₹ 7.77 Crore as compared to last year same period of ₹ 8.99 Crore (Financial charges in terms of percentage has reduced to 0.44% from 0.57% of Net sales).

In the 9M FY 23, it was ₹ 24.62 Crore as compared to last year same period of ₹ 30.34 Crore. (Financial charges in terms of percentage has reduced to 0.50% from 0.77% of Net sales).

DEBT: Debt (including CF and acceptance):-

₹ in Crore

Particulars	31.12.21	31.03.21	31.03.22	31.12.22	
Debt (TL+WC)	353	148	225	37	
Channel Finance	138	157	106	126	
Gross Debt	491	305	331	163	
Cash & Bank Balances	85	221	360	376	
Net Debt	406	84	(29)	(213)	
Acceptances	81	323	299	128	
Total Debt / (Cash)	487	407	270	(85)	



Balance Sheet (Standalone)



₹ in Crore

ASSETS	9M FY 23*	FY 22	EQUITY AND LIABILITIES	9M FY 23*	FY 22	
Non-Current Assets			Equity			
Fixed Assets	544.75	547.41	Equity Share Capital	18.04	18.02	
Other Non Current Assets	21.67	18.58	Other Equity	2,457.39	2,117.30	
Total Non Current Assets	566.42	565.99	Total Equity	2,475.43	2,135.32	
			Non-Current Liabilities			
			Borrowings	-	-	
			Other Non Current Liabilities	61.05	59.06	
Current Assets			Total Non Current Liabilities	61.05	59.06	
Inventories	1,107.53	1,079.41	Current Liabilities			
Trade Receivables	1,304.73	1,395.53	Short Term Borrowings	163.19	331.37	
Cash and Bank Balances	376.24	360.03	Trade Payables	538.53	762.62	
Other Current Assets	107.63	126.08	Others - Current Liabilities	224.35	238.67	
Total Current Assets	2,896.13	2,961.05	Total Current Liabilities	926.07	1,332.66	
Total Assets	3,462.55	3,527.04	Total Equity and Liabilities	3,462.55	3,527.04	

^{* 9}M FY 23 - UNAUDITED



Consolidated Financial Highlights

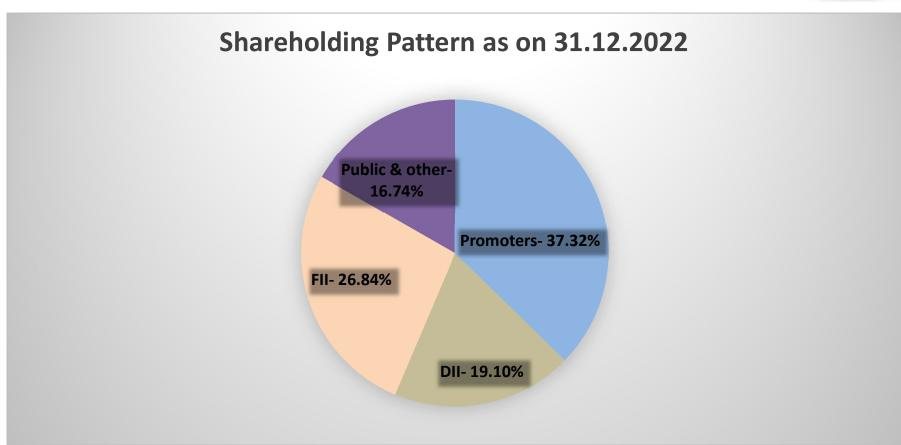


- During the Q3 FY 23 Net Sales was ₹ 1784.32 Crore, against same quarter in previous year of ₹ 1563.85 Crore.
- EBIDTA during this Quarter was ₹ 195.94 Crore against same quarter in the previous year of ₹ 158.52 Crore.
- Further, PAT during this Quarter was ₹ 128.60 Crore against same quarter in the previous year of ₹ 101.23 Crore. PAT/Net Sale was 7.21% during the quarter as against 6.47% during last year same period.
- During 9M FY 23, Net Sales was ₹ 4957.80 Crore, against same period in previous year of ₹ 3934.84 Crore.
- EBIDTA during 9M FY 23 was ₹ 524.93 Crore against same period in the previous year of ₹ 423.57 Crore.
- Further, PAT during 9M FY 23, was ₹ 339.25 Crore against same period in the previous year of ₹ 260.03 Crore. PAT/Net Sale was 6.84% as against 6.61% during last year same period.



Shareholding Related Information





Cautionary Statement: The statement in this earning presentation, except historical figures, describing the Company's projections, estimates, expectations are forward–looking statements within the meaning of applicable securities laws and regulations. Actual results could differ materially from those expressed or implied. Important factors that could make a difference to the Company's operations include economic conditions affecting demand/supply and price conditions in the domestic and overseas markets in which the Company operates; changes in the Government regulations, tax, corporate and other laws and other related factors.







THANK YOU

CIN: L74899DL1992PLC051527

Contact us For investor relations: cs@kei-ind.com Website: www.kei-ind.com

